


Water Usage Survey Report

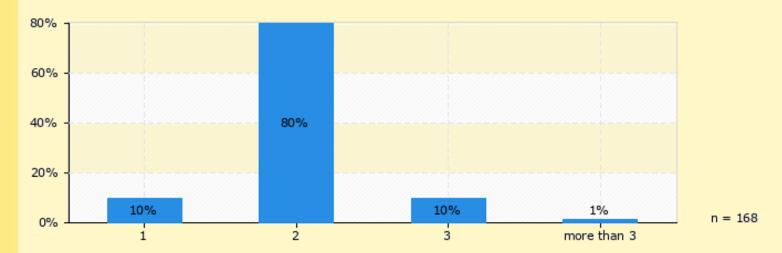
Slovenia

KALAMBAKI, FEBRUARY 2023






How many times a day do you brush your teeth? (n = 168)

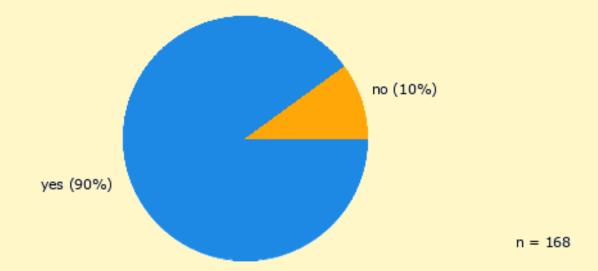


<u>In Slovenia,</u>


- 80% of people in the survey brush their teeth twice a day
- 10% once a day
- 10% three times a day



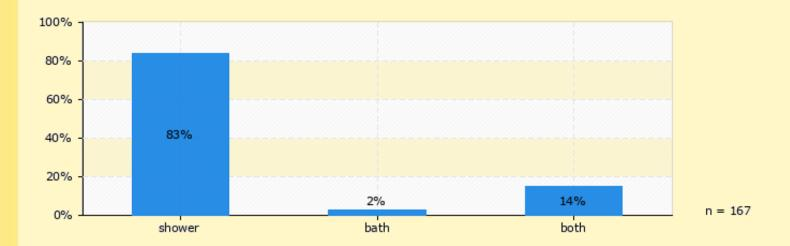
When you brush your teeth, do you close the tap? (n = 168)




• 90% turn off the tap when brushing their teeth



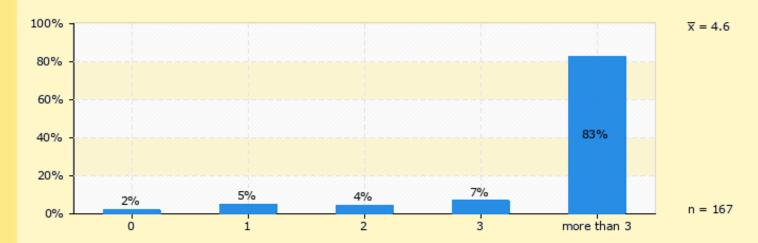
Do you have a shower or a bath? (n = 167)




- 83% have a shower
- 14% both (a shower and a bath)
- 2% a bath



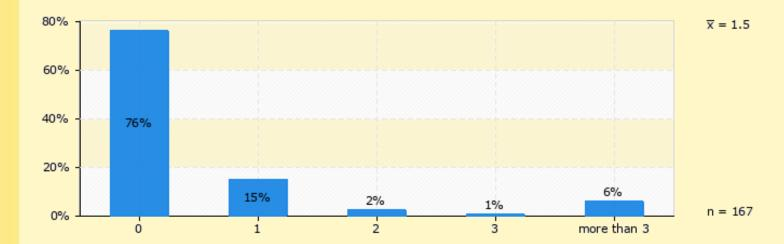
How many times per week do you have a shower? (n = 167)




• 83% shower more than 3 times a week



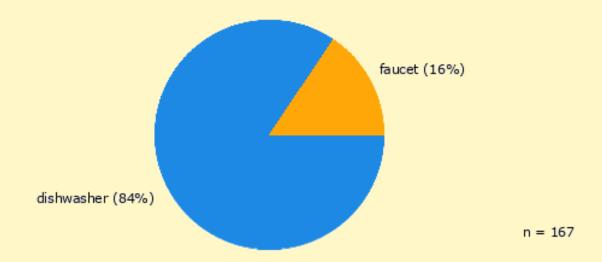
How many times per week do you have a bath? (n = 167)



• 15% have a bath once a week



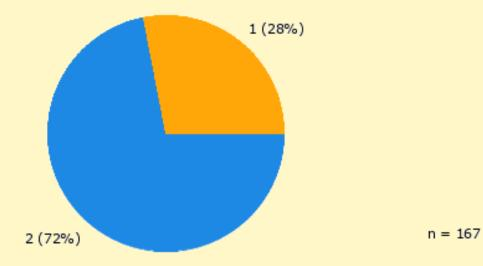
How do you wash the dishes? (n = 167)




- 84% use a dishwasher
- 16% wash the dishes by hand



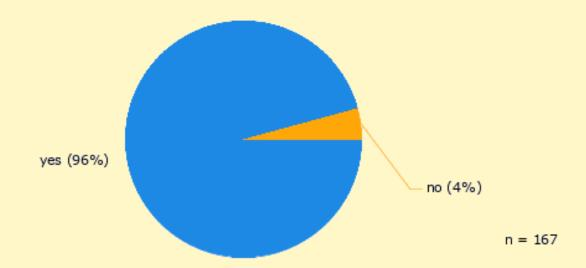
How many buttons has the toilet cistern got? (n = 167)




• 72% of toilets have got 2 buttons



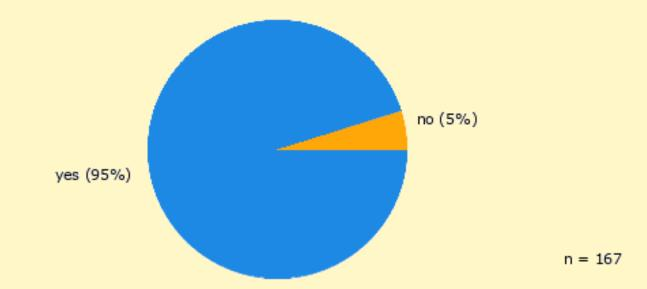
Do you know the difference? (n = 167)



• 96% know the difference between the 2 buttons



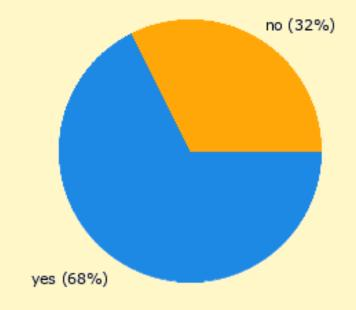
Do you check the faucets and cistern for leaks? (n = 167)



• 95% check the taps and cisterns for leaks




Have you got a garden? (n = 167)

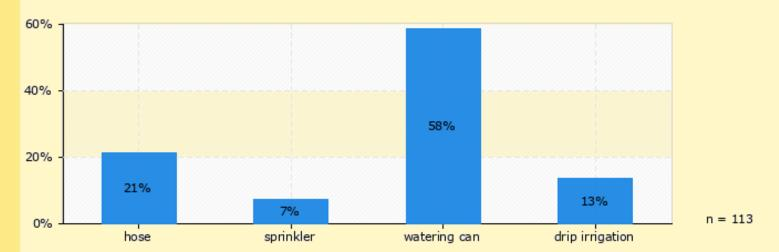


n = 167

• 68% of homes have got a garden




How do you water it? (n = 113)

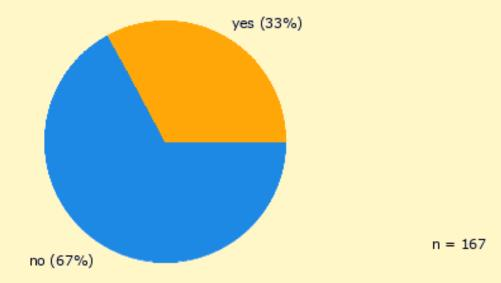


When watering it


- 58% use a watering can
- 21% use a hose



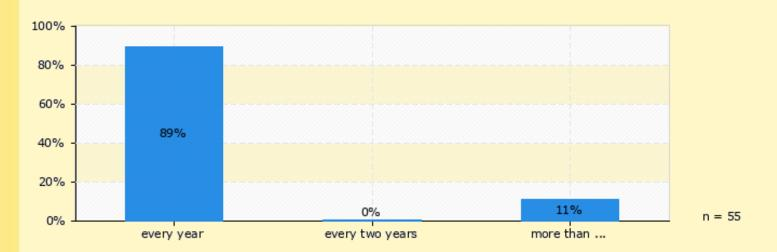
Have you got a swimming pool? (n = 167)



• 67% of homes have got a swimming pool



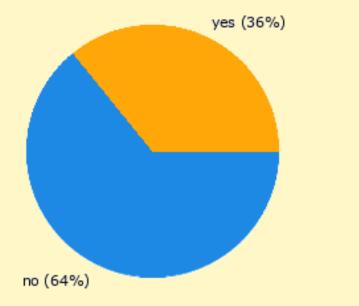
How often do you empty it? (n = 55)



89% empty it every year



Do you know the amount of water (cubic meters) you consume per month? (n = 167)

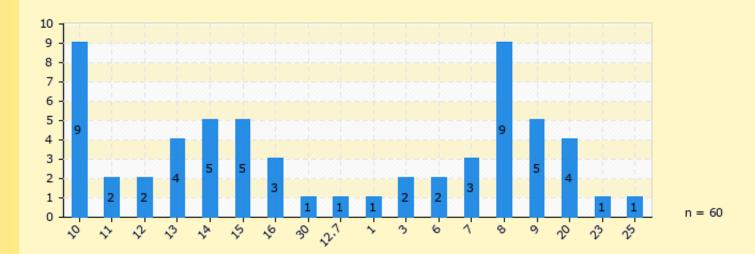


64% of people don't know the amount of water they use

n = 167



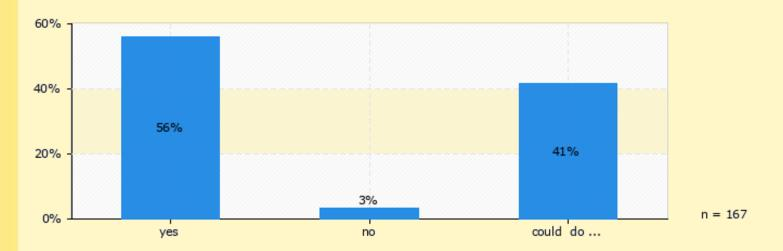
How many cubic meters of water do you use per month? (n = 60)



 Water consumption ranges mainly from 8 to 15 cubic meters per month



Do you think you are saving water in your home? (n = 167)



- 56% of people think they are saving water
- 41% think they could do better